
Precision Metal Film Resistors



RCP series

- Precision resistors with uprated power
- Low TCRs over a wide resistance range
- Tolerance down to 0.05%
- Low noise and negligible voltage coefficient
- Express delivery available

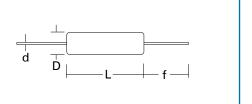


Electrical Data

		RC55P	RC65P	RC70P	Notes
Power rating at 70°C	watts	0.5	1.0	1.5	
Resistance range	ohms	5R to 2M	5R to 2M	10R to 5M	
Limiting element voltage	volts	350	500	500	
Isolation voltage	volts	500	500	700	
TCR (20 to +70°C) & codes	ppm/°C	5(V), 10(T), 15(Y), & 25(D)			See resistance
Resistance tolerance (code)	%	0.05(W), 0.1(B), 0.25(C)			restrictions
Standard values		E24, E96 preferred			Any value to order
Thermal impedance	°C/watt	110	70	60	
Ambient temperature range	°C	-55 to +155			

Physical Data

Dimensions (mm) and Weight (g)								
Type	L Max	D Max	f min	d nom.	PCB mounting centres	Min Bend Radius	Wt. nom.	
RC55P	7.2	2.5	30	0.6	10.2	0.6	0.24	
RC65P	10.0	3.7	30	0.6	12.7	0.6	0.40	
RC70P	15.5	5.5	30	0.8	18.4	1.2	1.15	



Construction

Ceramic rods are coated with a metal film and plated steel caps are force fitted. A helical cut is used to adjust the film to its final value.

Termination wires are welded to the caps and the resistor is protected with a specially formulated epoxy coating.

Terminations

Material Solder-coated copper wire.

Strength The terminations meet the requirements of

IEC 68.2.21

Solderability The terminations meet the requirements of

IEC 115-1, Clause 4.17.3.2

Marking

Type reference, TCR code, resistance value and tolerance code. The resistance value marking conforms to IEC 62.

Solvent Resistance

The body protection and marking are resistant to all normal industrial cleaning fluids suitable for printed circuits.

General Note

Welwyn Components reserves the right to make changes in product specification without notice or liability. All information is subject to Welwyn's own data and is considered accurate at time of going to print.



Precision Metal Film Resistors

RCP series



Application Notes

Matched Sets and Networks

Welwyn has many years experience in the supply of matched sets of precision resistors.

Resistors can be supplied matched for tolerance and TCR down to ±0.02% and ±2ppm/°C, either as separate resistors or pre-assembled and encapsulated within a plastic box.

The individual resistors within a set or module can be manufactured with a tolerance of $\pm 0.05\%$ and a TCR of ± 5 ppm/°C.

Performance Data

		RC55P Values 10 ≤ 100k Actual Performance		Other Values/Styles *Actual Performance		
		Maximum	Typical	Maximum	Typical	
Load at rated power : 1000 hrs at 70°C	ΔR %	0.10	0.03	0.5	0.1	
Dry heat : 1000 hrs at 155°C	ΔR %	0.3	0.1	1.0	0.15	
Shelf life : 12 months at room temperature	ΔR %	0.015	0.003	0.1	0.03	
Derating from rated power at 70°C		Zero at	Zero at 155°C Zero at 15		55°C	
Short term overload	ΔR %	0.5	0.005	0.1	0.02	
Climatic	ΔR %	0.25	0.05	0.3	0.1	
Climatic category		55/15	55/155/56		55/155/56	
Long term damp heat	ΔR %	0.25	0.05	0.5	0.1	
Temperature rapid change	ΔR %	0.04	0.02	0.2	0.05	
Resistance to solder heat	ΔR %	0.02	0.003	0.06	0.03	
Vibration and bump	ΔR %	0.2	0.002	0.06	0.02	
Noise (in a decade of frequency)	μV/V	0.1	0.03	1.0	0.1	
Voltage coefficient of resistance	ppm/V		<1		<1	

^{*}An 0.01 ohm addition to be added to the performance claims of all resistors <10R.

Table of Resistance Restrictions

Tolerance								
TCR	RC55P	RC55P		P	RC70P			
ppm/°C	0.05%	.125%	0.05%	.125%	0.05%	.125%		
51	10R to 500k	10R to 500k	10R to 500	10R to 500	10R to 750k	10R to 750k		
10	10R to 1M	10R to 1M	10R to 1M	10R to 1M	10R to 1M	10R to 1M		
15	10R to 1M	2R49 to 1M	10R to 1M	5R to 1M	10R to 1M	10R to 2M		
25	10R to 1M	2R49 to 2M	10R to 1M	5R to 2M	10R to 1M	10R to 5M		

Note 1: Based on sampling. 100% screened product is available.

Packaging

The standard method of packaging RC55P resistors is taped in ammopacks. Taped resistors on reel or loose packed components can also be supplied by special request. The standard packaging for RC65P and RC70P resistors is loose in boxes. By special request the R65P components can also be supplied taped on reel or in ammopack. In the case of tape packed components the usable lead length is reduced by the width of the tape.


Precision Metal Film Resistors

RCP series



Ordering Procedure

Example: RC55P with TCR of 5ppm/°C at 31.6 kilohms and 0.1% tolerance in an ammo pack box of up to 1000 pieces -



For 5ppm/°C screened product, replace the packing suffix with SC. Example: RC55PV-31K6BSC